
# CLAFFEY POOLS HOW TO WINTERIZE YOUR HOSE BIBB





HOW TO WINTERIZE YOUR HOSE BIBB



#### STEP 1

Locate pool fill line connection to hose bibb at house.

#### STEP 2

2

Disconnect white flex plumbing from "Y" valve at the hose bibb.


#### STEP 3

3

Cover hose bibb with insulation product.

# STEP 1

#### Locate pool fill line connection to hose bib at house.



# CLAFFEY POOLS



# Using a pliers disconnect white flex plumbing from "Y" valve at the hose bibb.

Tools needed: Pliers






# CLAFFEY POOLS



# Cover hose bib with insulation product.



# CLAFFEY POOLS

# CLAFFEY POOLS

#### CLAFFEYPOOLS.COM

